

Lubricator Assembly

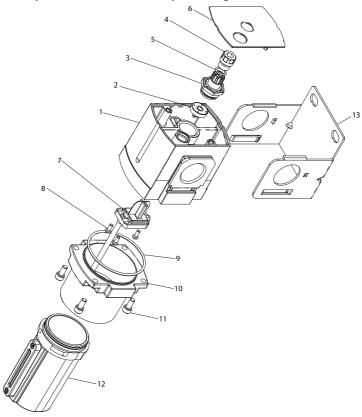
3000 Series

Parts Information





Lubricator Assembly 3000 Series L364X1-XXX Exploded Diagram



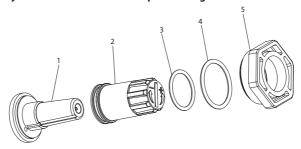
(Dwg. 15322001)

Lubricator Assembly 3000 Series L364X1-XXX Parts List

| Item | Part Description | Material | Part Number |
|------|---|--------------|-------------|
| 1 | Lubricator Body | | |
| | 3/4" NPT (L36451-XXX) | | |
| | 1"NPT (L36461-XXX) | Aluminum | |
| | 3/4" BSP (L364E1-XXX) | Aldillilalli | |
| | 1"BSP (L364F1-XXX) | | |
| 2 | Nozzle Sheet | Nitrile | |
| 3 | Sight Dome Assembly | | |
| 4 | Fill Cap | Acetal | |
| 5 | Fill Cap "O" Ring | Nitrile | |
| 6 | Upper Cover (L) | Nylon | |
| 7 | Damper Guide Assembly | | |
| 8 | Damper Guide Screw | Steel | |
| 9 | Coupler | Aluminum | |
| 10 | Coupler "O" Ring | Nitrile | |
| 11 | Coupler Screw | Steel | |
| 12 | Metal Bowl Assembly | | |
| | W/O Sight Glass | | 104337 |
| | With Sight Glass | | 104338 |
| 13 | C-Bracket | Steel | 104410 |
| | Service Kit (Includes Items: 2, 3, 4, 5, 7 and Bowl "O" Ring) | | 104465 |
| | Sight Dome Repair Kit (Includes item 3) | | 104466 |

2 15301963_ed2

Sight Dome Assembly 3000 Series L364X1-XXX Exploded Diagram

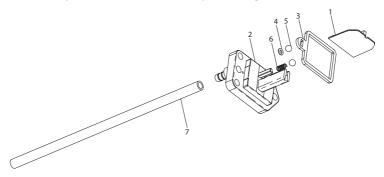


(Dwg. 15322076)

Sight Dome Assembly 3000 Series L364X1-XXX Parts List

| Item | Part Description | Material | Part Number |
|------|---------------------------|----------|-------------|
| 1 | Inner Sight Dome | Nulon | |
| 2 | Outer Sight Dome | Nylon | |
| 3 | Outer Sight Dome "O" Ring | Nitrile | |
| 4 | Inner Sight Dome "O" Ring | Nitrile | |
| 5 | Sight Dome Housing | Nylon | |

Damper Guide Assembly 3000 Series L364X1-XXX Exploded Diagram



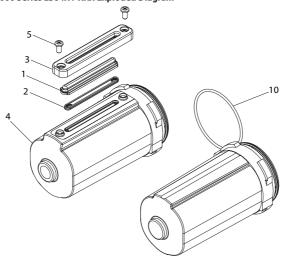
(Dwg. 15322084)

Damper Guide Assembly 3000 Series L364X1-XXX Parts List

| Item | Part Description | Material | Part Number |
|------|---------------------|-----------------|-------------|
| 1 | Damper | Nitrile | |
| 2 | Damper Guide | Acetal | |
| 3 | Damper Guide Gasket | Nitrile | |
| 4 | Check Ball "O" Ring | Nitriie | |
| 6 | Check Ball Spring | Stainless Steel | |
| 7 | Siphon Tube | Urethane | |

15301963_ed2

Metal Bowl Assembly 3000 Series L364X1-XXX Exploded Diagram



(Dwg. 15322035)

Metal Bowl Assembly 3000 Series L364X1-XXX Parts List

| Item | Part Description | Material | Part Number |
|------|---|----------|-------------|
| 1 | Sight Glass | Nylon | |
| 2 | Sight Glass Gasket | Nitrile | |
| 3 | Sight Cover | Aluminum | |
| 4 | Metal Bowl | | |
| | W/O Sight Glass (Includes Items 10) | Aluminum | 104337 |
| | With Sight Glass (Includes Items 1, 2, 3, 5 and 10) | Aluminum | 104338 |
| 5 | Bolt | Steel | |
| 10 | Bowl "O" Ring | Nitrile | |

Parts and Maintenance

When the life of the tool has expired, it is recommended that the tool be disassembled, degreased and parts be separated by material so that they can be recycled.

Tool repair and maintenance should only be carried out by an authorized Service Center.

Refer all communications to the nearest **Ingersoll Rand** Office or Distributor.

Related Documentation

For additional information refer to: Product Safety Information Manual 15301765. Product Information Manual 15301773.

Maintenance Information Manual 15301781.

Manuals can be downloaded from www.ingersollrandproducts.com.

Part No. 100400-73

www.ingersollrandproducts.com

© 2012 Ingersoll-Rand Company

