

15301914 Revision C February 2025

Lubricator Assembly

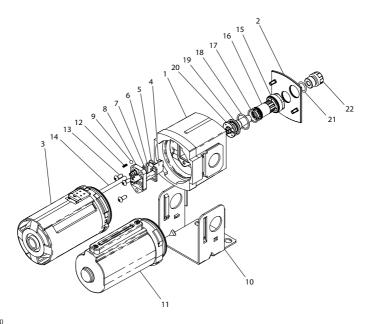
2000 Series

Parts Information





Lubricator Assembly 2000 Series L363X1-XXX Exploded Diagram

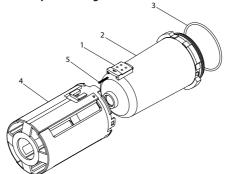


(Dwg. 15318678)

Lubricator Assembly 2000 Series L363X1-XXX Parts List

ltem	Part Description	Material	Part Number	Item	Part Description	Material	Part Number		
1	ubricator Body			12	Spring	Stainless Steel			
	3/8" BSP (L363C1-XXX)			13	Bolt	Steel			
	1/2" BSP (L363D1-XXX)	Aluminum		14	Siphon Tube	Urethane			
	3/4" BSP (L363E1-XXX)			15	Sight Dome Housing				
	3/8" NPT (L36331-XXX)			16	Outer Sight Dome	Nylon			
	1/2" NPT (L36341-XXX)			17	Outer Sight Dome O-Ring	Niterila			
	3/4" NPT (L36351-XXX)			18	Inner Sight Dome O-Ring	Nitrile			
2	Upper Cover (L)	Nylon		19	Inner Sight Dome	Nylon			
3	Poly Bowl (See Page 3)			20	Nozzle Sheet	A111 11			
	(L363X1-100)			21	Fill Cap O-Ring	Nitrile			
4	Damper	NUCL 1		22	Fill Cap	Acetal			
5	Damper Guide Gasket	Nitrile			Lubricator Repair Kit (Includes Items 4, 5, 6,	Kit (Includes Items 4, 5, 6,			
6	Steel Ball (Small)	Steel		1	7, 8, 15, 16, 17, 19, 21, 22, and Bowl O-Ring)				
7	Check Ball O-Ring	Nitrile		1	(L363X1-XXX)	Nitrile	104339		
8	Damper Guide	Acetal			Sight Dome Repair Kit (Includes Items				
9	Steel Ball (Large)	Steel		1	15, 16, 17, 19)				
10	C-Bracket	Steel	104409	1	(L363X1-XXX)		104470		
11	Metal Bowl (See Page 4)								
	(L363X1-110, L363X1-120)]					

Poly Bowl Assembly 2000 Series Exploded Diagram

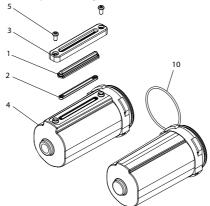


(Dwg. 15318702)

Poly Bowl Assembly 2000 Series Parts List

ltem	Part Description	Material	Part Number	Item	Part Description	Material	Part Number
1	Lock Button			4	Bowl Guard		
	(L363X1-100)	Nylon			(L363X1-100)	Nylon	
2	Poly Bowl (Includes Items 1, 3, 4 & 5)			5	Lock Button Spring		
	(L363X1-100)	Polycarbonate	104336	1	(L363X1-100)	Stainless Steel	
3	Bowl O-Ring						
	(L363X1-100)	Nitrile		1			

Metal Bowl Assembly 2000 Series Exploded Diagram



(Dwg. 15318710)

Metal Bowl Assembly 2000 Series Parts List

Item	Part Description	Material	Part Number	Item	Part Description	Material	Part Number
1	Sight Plate				Bolt		
	(L353X1-110)	Nylon		1	(L363X1-110)	Steel	
2	Sight Plate Gasket			10	Bowl O-Ring		
	(L353X1-110)	Nitrile		1	(L363X1-110, L363X1-120)	Nitrile	
3	Sight Cover						
	(L353X1-110)	Aluminum		1			
4	Metal Bowl (Includes Item 10)						
	(Sight Glass also Includes Items 1, 2, 3 & 5)						
	with Sight (L363X1-110)	A	104338	1			
	No Sight (L363X1-120)	Aluminum	104337	1			

Parts and Maintenance

When the life of the tool has expired, it is recommended that the tool be disassembled, degreased and parts be separated by material so that they can be recycled.

Tool repair and maintenance should only be carried out by an authorized Service Center.

Refer all communications to the nearest ARO Office or Distributor.

Related Documentation

For additional information refer to: Safety Information Manual 15301765. Product Information Manual 15301773. Maintenance Information Manual 15301781.

Manuals can be downloaded from arozone.com

Part No: 100400-68 arozone.com © 2025 ARO

